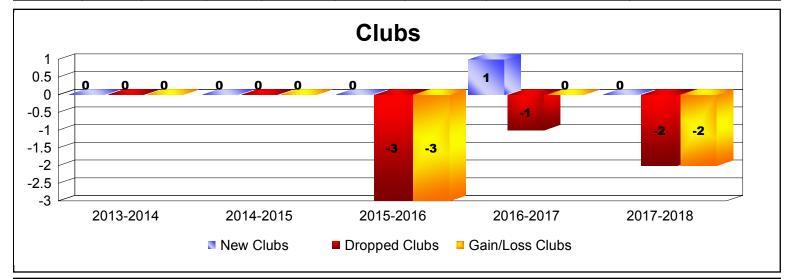
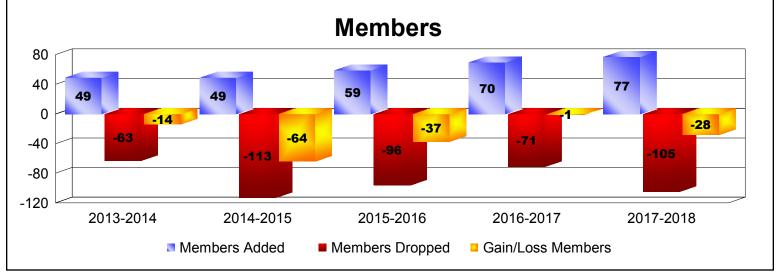
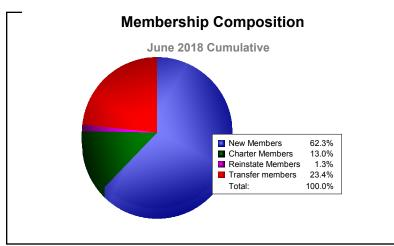
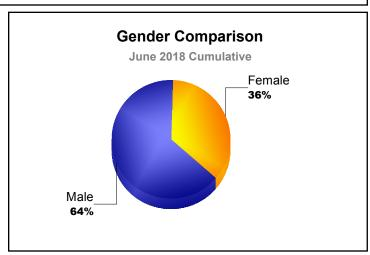
District 104A1 As of June 2018 Cumulative

Year	New Clubs	Dropped Clubs	Gain/ Loss Clubs	New Members	Charter Members	Reinstate Members	Transfer Members	Total Member Added	Total Members Dropped	Gain/ Loss Members
2013-2014	0	0	0	49	0	0	0	49	-63	-14
2014-2015	0	0	0	32	0	1	16	49	-113	-64
2015-2016	0	-3	-3	49	0	4	6	59	-96	-37
2016-2017	1	-1	0	48	20	2	0	70	-71	-1
2017-2018	0	-2	-2	48	10	1	18	77	-105	-28
Average	0	-1	-1	45	6	2	8	61	-90	-29









MBR0065 Page 1 of 1 8/27/2018 9:28:18AM